

# cradlepoint

## COR IBR600B Series Spec Sheet





Cradlepoint COR IBR600C Series IoT routers are sold as part of an all-inclusive IoT networking solution in a NetCloud Solution Package.

#### **NetCloud Solution Packages for IoT include:**

- Compact routers, for IoT and M2M applications
- Award-winning remote cloud management and network intelligence with NetCloud Manager
- Secure IoT networking with NetCloud Perimeter for perimeter-secured overlay networks
- 24x7 support and limited lifetime warranty

## WHAT TO BUY

Description	Part Numbers
North America (U.S., Canada)	
+ NetCloud Essentials for IoT Routers (Standard) with IBR600B-LP4	TAx-600BLP4-NNN
+ NetCloud Essentials for IoT Routers (Standard) with IBR650B-LP4	TAx-650BLP4-N0N
All Regions	
+ NetCloud Advanced for Mobile Routers (Enterprise)	TAx-NCADV

x = 1, 3, or 5 years

**NetCloud Essentials** contains all the features and capabilities required for a broad range of mobile or in-vehicle applications. Essentials packages include 24x7 Support (Phone Support: 24 hour weekdays with Emergency response on weekends, Web: 24x7, Chat: 24x5) and a Limited Lifetime Warranty.

For additional capabilities, a **NetCloud Advanced** Upgrade can be added to the NetCloud Essentials Package at any time.

See additional details of what is included in the Essential and Advanced NetCloud software: <a href="mailto:cradlepoint.com/iot-networks">cradlepoint.com/iot-networks</a>

For more details on the COR IBR600C IoT Router, included with the NetCloud Solution Packages for mobile, see below.

## WHAT'S IN THE BOX

- COR IBR600B/IBR650B Integrated Broadband Router w/ integrated mounting bracket
- External 3G/4G mobile broadband modem antennas (2) (SMA), finger tighten only
- External WiFi antennas (2) reverse SMA\*, 5 dBi gain, finger tighten only
- 12V / 1.5A power supply w/ locking connector; GPIO/power cable available
- Quick Start Guide, regulatory and warranty information
- \* IBR600B only



## **KEY FEATURES**

#### MAW

- Cat 4 LTE modem with auto-carrier selection (Verizon, AT&T, T-Mobile)
- Dual-modem capable with optional COR Extensibility Dock 4G LTE/DC-HSPA+
- WiFi as WAN\*
- Failover/Failback
- Load Balancing
- Advanced Modem Failure Check
- WAN Port Speed Control
- WAN/LAN Affinity
- IP Passthrough
- \* IBR600B only

#### LAN

- VLAN 802.1Q
- DHCP Server, Client, Relay
- DNS and DNS Proxy
- DynDNS
- UPnP
- DMZ
- Multicast/Multicast Proxy
- QoS (DSCP and Priority Queuing)
- MAC Address Filtering

#### WIFI\*

- 802.11 b/g/n
- Up to 64 connected devices
- Two SSIDs
- WPA2 Enterprise WiFi
- Hotspot/Captive Portal
- SSID-based Priority
- \* IBR600B only

## **MANAGEMENT**

- Cradlepoint NetCloud Manager¹
- Web UI, API, CLI
- Data Usage Alerts (router and per client)
- Advanced Troubleshooting (support)
- Device Alerts
- SNMP
- SMS control
- Auto APN Recovery



#### VPN & ROUTING

- IPsec Tunnel up to five concurrent sessions
- L2TP
- GRE Tunnel
- OSPF/BGP/RIP
- Per-Interface Routing
- Routing Rules
- NAT-less Routing
- Virtual Server/Port Forwarding
- NEMO/DMNR
- IPv6
- VRRP
- STP
- NHRP
- VTI Tunnel support
- OpenVPN support
- CP Secure VPN compatible

#### SECURITY

- RADIUS and TACACS+ support\*
- 802.1x authentication for Ethernet
- Zscaler integration
- Certificate support
- ALGs
- MAC Address Filtering
- Advanced Security Mode (local user management only)
- Per-Client Web Filtering
- IP Filtering
- Content Filtering (basic)
- Website Filtering
- Zone-Based Object Firewall with host address (IP or FQDN), port, and MAC address
- \*-Native support for authentication. Authorization and accounting support through hotspot/captive portal services.

## **SPECIFICATIONS**

#### WAN:

- Integrated 4G LTE modem (with DC-HSPA+ failover)
- Dual-modem capable with optional COR Extensibility Dock
- One 10/100/1000 Ethernet port (WAN or LAN), one 10/100 (WAN or LAN)

#### LAN:

• One 10/100/1000 Ethernet port (WAN or LAN), one 10/100 Ethernet port (WAN or LAN)

#### PORTS:

- Power
- 2-wire GPIO
- Two Ethernet LAN or WAN



- Two cellular antenna connectors (SMA)
- Two WiFi connectors\* (reverse SMA)
- Cradlepoint COR Extensibility Dock Port/custom cable Port (15-pin) with 4 GPIOs, power input, ignition sensing and
   5 V out

#### TEMPERATURE:

- -20 °C to 60 °C (-4 °F to 140 °F) operating
- -30 °C to 70 °C (-22 °F to 158 °F) storage

#### **HUMIDITY** (non-condensing):

- 5% to 95% operating
- 5% to 95% storage

#### POWER:

- IBR600B
  - Idle: 0.17 A @ 12 V
    Typical: 0.45 A @ 12 V
    Max: 1.2 A @ 12 V
- IBR650B
  - Idle: 0.13 A @ 12 VTypical: 0.25 A @ 12 V

## ACCESSORIES

- COR Extensibility Dock (Part #: 170700-000)
- Indoor/Outdoor Panel Patch (Part #: 170669-000)
- Multi-Band Omni-Directional Antenna (Part #: 170668-000)
- Universal 3G/4G/LTE antenna w/ SMA connector (2dBi/3dBi) (Part # 170649-000)
- Directional Yagi (Log-Periodic) antenna for external (outside) mounting (Part # 170588-000)
- 12" Mag-mount antenna (Part # 170605-000)
- 4" Mini mag-mount antenna (Part # 170606-000)
- 9-wire power & GPIO cable (Part #170680-000)
- COR 2-meter power & GPIO cable (direct wire) (Part # 170585-000)
- COR vehicle power adapter (Part # 170635-000)
- COR wall power adapter (Part # 170584-001)

See the Cradlepoint antenna accessories page for more information about antennas. Also see the Antenna Ordering and Installation Guide, available as a PDF in the Resources section of antenna and router product pages.

### BUSINESS-GRADE MODEM SPECIFICATIONS

COR IBR600B/IBR650B models include an integrated 4G LTE/DC-HSPA+ modem.

#### COR IBR600B-LP4, COR IBR650B-LP4:

- Technology: Category 4 LTE, DC-HSPA+
- Downlink Rates: LTE 150 Mbps, DC-HSPA+ 42.2 Mbps
- Uplink Rates: LTE 50 Mbps, DC-HSPA+ 5.76 Mbps



- Frequency Bands:
  - LTE: Band 2 (1900 MHz), Band 4 AWS (1700/2100 MHz), Band 5 (850 MHz), Band 13 (700 MHz), Band 17 (700 MHz)
  - DC-HSPA+/UMTS Rel. 9, Cat 24: Bands 5 and 2 (850/1900 MHz)
- Power: LTE 23 dBm ± 1, DC-HSPA+ 23 dBm ± 1
- Antennas: two SMA male (plug), finger tighten only (maximum torque spec is 7 kgf/cm2)
- Industry Standards & Certs: FCC, WiFi Alliance (IBR600B only), Verizon, AT&T, PTCRB, carrier Private Networks
- SIM: two 2FF slots (secured)

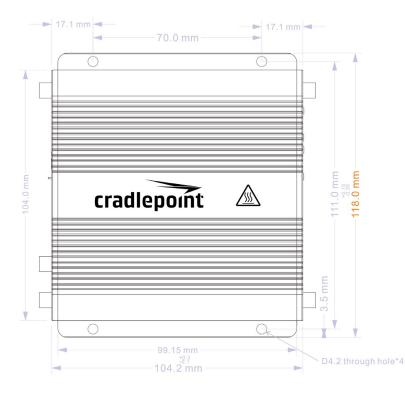
## **SUPPORT & WARRANTY**

The COR IBR600B is only sold as a component of NetCloud Solution Packages.

- NetCloud Solution Packages include support for the full subscription term.
- All Cradlepoint hardware products are covered by a limited lifetime warranty for as long as they are under a NetCloud Solution Package subscription.

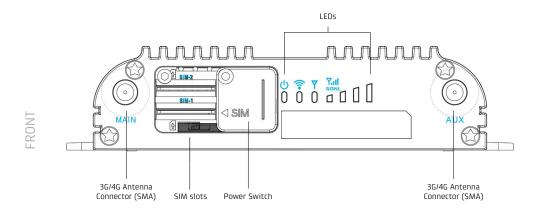
The COR IBR600B includes a minimum three-year hardware warranty when purchased from an authorized Cradlepoint Partner.

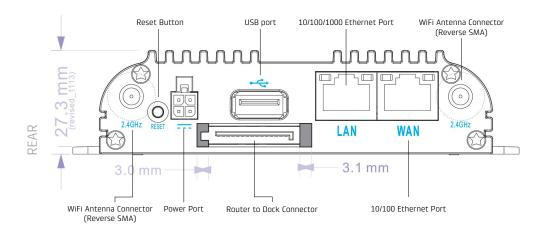
## **HARDWARE**





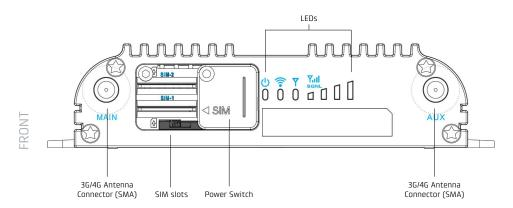
## IBR600B-LP4

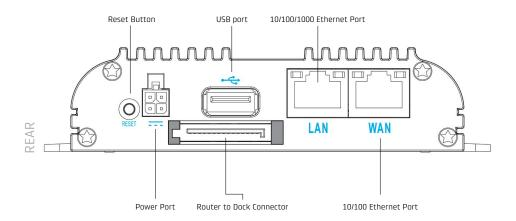






## IBR650B-LP4







## **LEDS**

INDICATOR	BEHAVIOR	
ڻ	<b>POWER</b> The Cradlepoint IBR600B/IBR650B must be powered using an approved 12 V DC power source.	
	Blue = Powered ON.	
	No Light = Not receiving power. Check the power source connection.	
<b>\$</b>	WiFi BROADCAST Indicates WiFi activity (IBR600B only).	
•	Green = WiFi is on and operating normally.	
	Amber = Attention. Open the administration pages and check the router status.	
Y	INTEGRATED OR USB MODEM Indicates information about the integrated modem or attached USB modem.	
	Green = Modem has established an active connection.	
	Blinking Green = Modem is connecting.	
	Amber = Modem is not active.	
	Blinking Amber = Data connection error. No modem connection possible.	
	Blinking Red = Modem is in the process of resetting.	
Yul	<b>SIGNAL STRENGTH</b> Blue LED bars indicate the active modem's signal strength.	
	• 4 Solid Bars = Strongest signal.	
	• 1 Blinking Bar = Weakest signal. (A blinking bar indicates half of a bar.)	
Other	ADDITIONAL LED INDICATIONS	
	Several different LEDs blink when the factory reset button is detected.	
	Two of the modem LEDs blink red in unison for 10 seconds when there is an error during NCOS upgrade.	
	The IBR650B has a dedicated Attention LED.	
	If a USB modem is plugged in, only Signal Strength LEDs will light up.	

